



Ground Rules

- -Chatham House Rules
- -Please be respectful of each other's opinions
- -Stop me at any time to ask questions



Equality and Diversity at Aber

What do we do?

- Staff Networks LGBT, BAME, Disability and Wellbeing
- **Accreditation** Stonewall WEI, Athena Swan, Race Equality Charter
- Training Mandatory Equality and Diversity training, face to face sessions
- Reports Strategic Equality Plan, Annual Equality Report, Equal Pay Review, Gender Pay gap reporting
- Events LGBT History Month, Black History Month, Mental Health Awareness Week, International Women's Day, All Our Trans Tomorrows
- Policies equality impact assessments, DARAW, Transgender Equality Policy Statement



Equality and Diversity at Aber

Aberystwyth University achievements

- Over last 3 years climbed over 121 places in the Stonewall Workplace Equality Index
 https://www.aber.ac.uk/en/news/archive/2018/01/title-210522-en.html
- Held All Our Trans Tomorrows Conference with leading Transgender activists Munroe Bergdorf and Shon Faye
 https://www.aber.ac.uk/en/news/archive/2018/10/title-217184-en.html
- Made the longlist for the Pink News public sector award and the UHR shortlist for Equality and Diversity initiative
 https://www.aber.ac.uk/en/news/archive/2018/05/title-212949-en.html
- Athena Swan Bronze award holders, Disability confident Employer Status




Equality Act 2010 Characteristics

- 1. Age
- 2. Disability
- 3. Marriage & Civil Partnership
- 4. Pregnancy & Maternity/ Paternity
- 5. Race

 $\frac{\text{https://www.youtube.com/watch?v=eoQfVLAb6Xw}}{(0-2.28)}$

- 6. Religion and Belief
- 7. Sex (legal ID)
- 8. Sexual Orientation
- 9. Gender Identity (encompassing transitioning)
- 10. Welsh Language (In Wales)

UK PROFESSORS BY ETHNIC GROUP



91.6% 3.3%

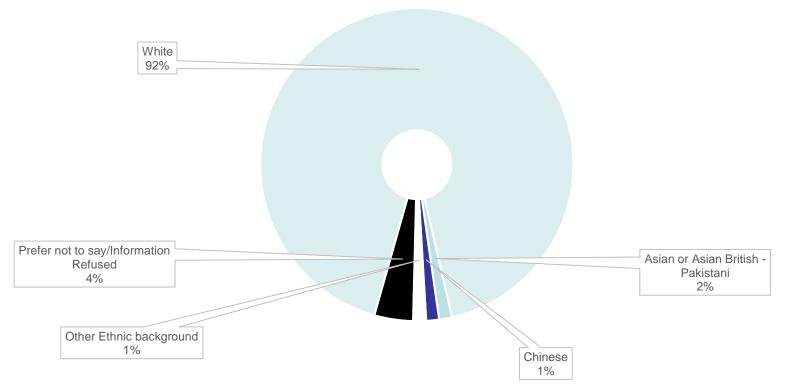
White Asian Chinese Other Mixed Black 2.0%

1.3% 1.1%

0.6%

6: UK professors by ethnic group, 2016-17

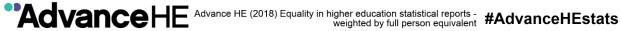
AU Professors By Ethnic Group



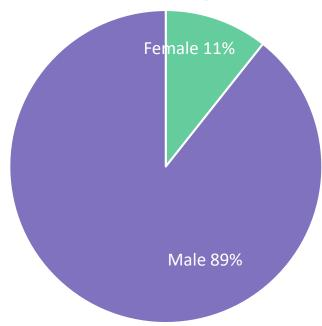
UK PROFESSORS BY GENDER



8: UK professors by gender, 2016-17



AU Professors By Gender



UK PROFESSORS BY GENDER AND BME/WHITE **IDENTITY**

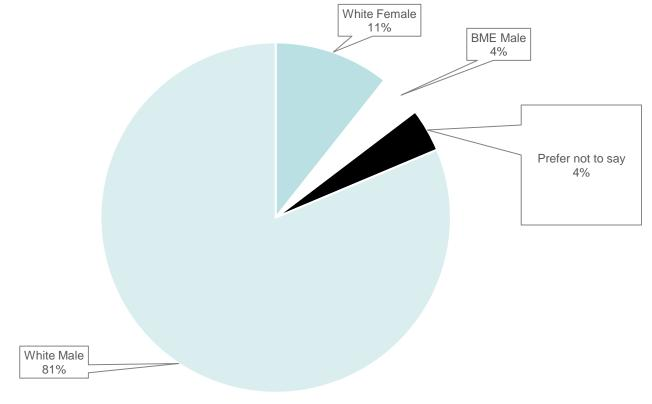
- White male **68.5**%
- White female 23.1%
- **BME** male 6.5%
- BME female 1.9%



11: UK professors by gender and BME/white identity, 2016-17

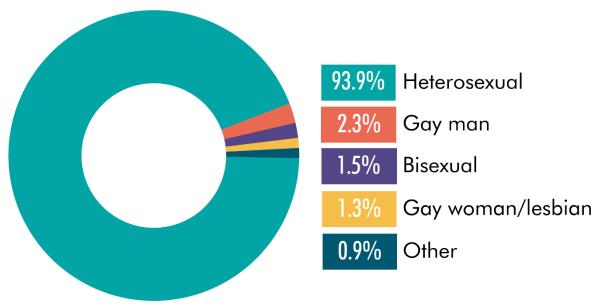


AU Professors by Gender and BME/White Identity



UK HIGHER EDUCATION STAFF WHO DISCLOSED THEIR SEXUAL

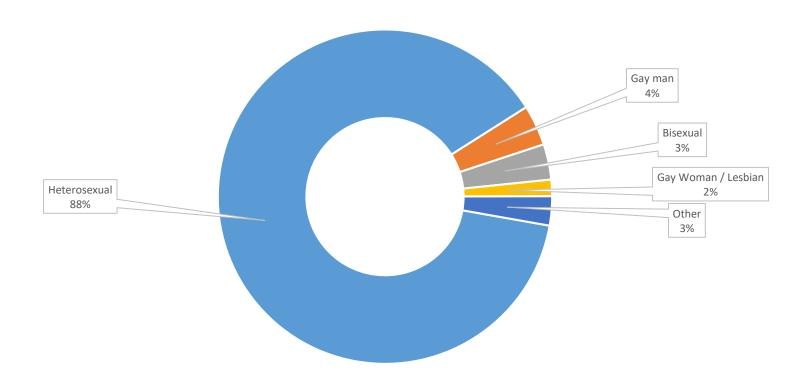
ORIENTATION



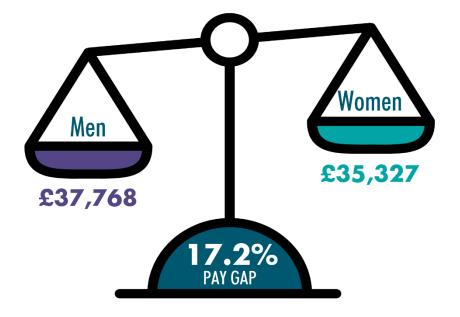
15: Staff who disclosed sexual orientation (excludes 60.4% of all staff for whom information was refused or blank), 2016-17



AU Staff Who Disclosed Their Sexual Orientation



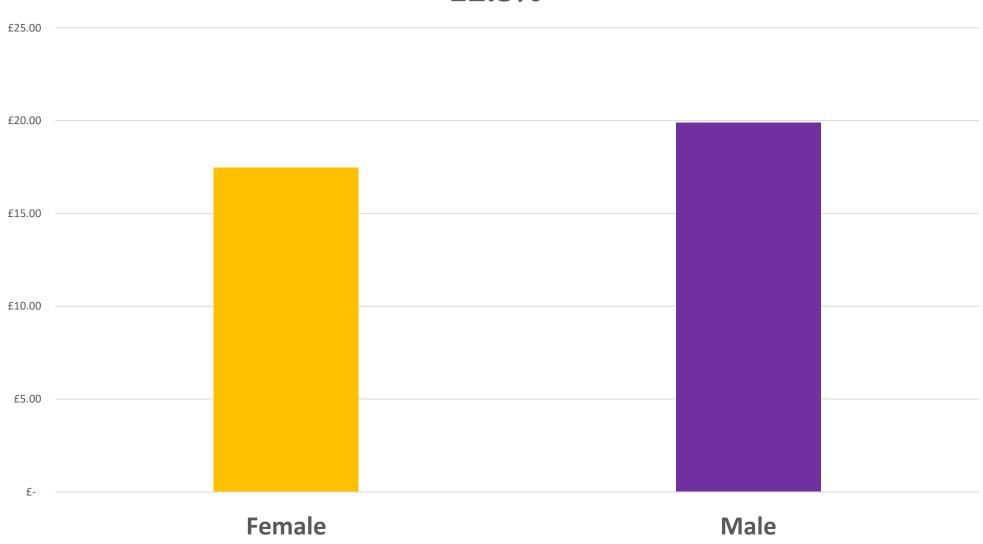
MEAN GENDER PAY GAP



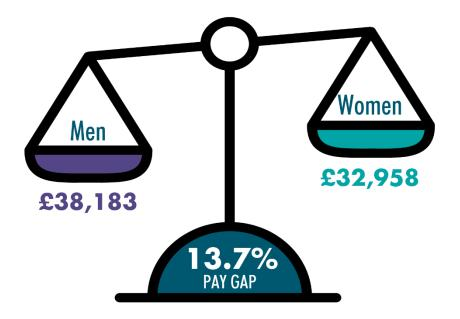
24: Mean pay gap by gender for all university staff, 2016-17



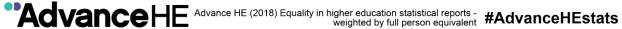
Mean Gender Pay Gap 12.3%



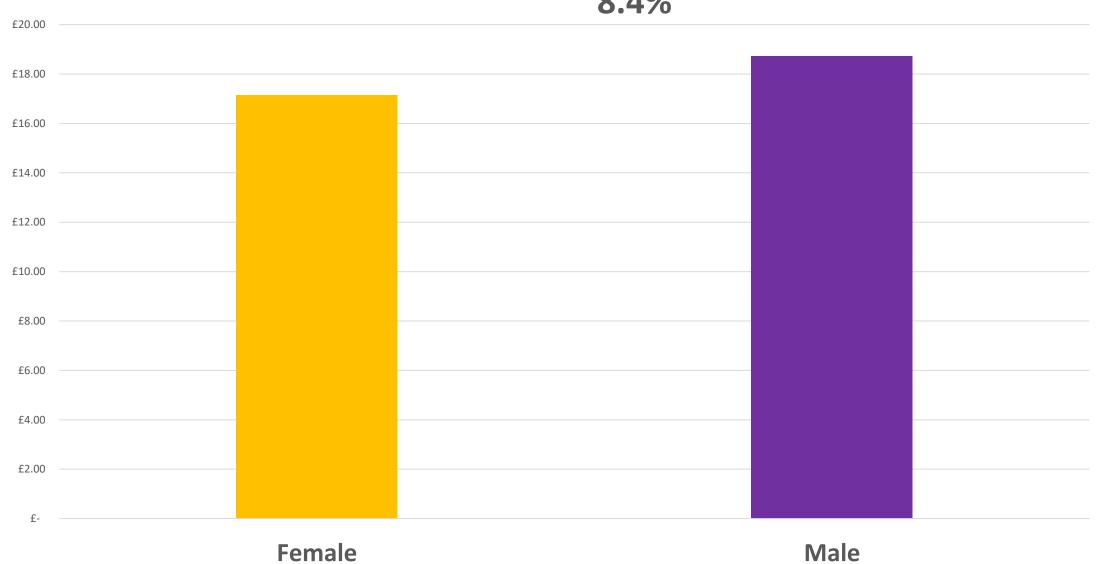
MEDIAN GENDER PAY GAP



25: Median pay gap by gender for all university staff, 2016-17



Median Gender Pay Gap 8.4%





Group work

- 1. Problems people may encounter based on that characteristic
- 2. Problems that may be caused by the institution or colleagues
- 3. How to help with these issues
- Groups are to be re-arranged after each characteristic, people are to consider what is written on the sheet before them and if there is anything they would add or disagree with before proceeding on to the next characteristic



Q and A

Any Questions?



What you can do?

- Become an Equality Champion
- Call out bad practice, become an "Ally"
- Support events
- Have a read of Equality policies
- Follow us on twitter @AberEandD
- Check out our webpages https://www.aber.ac.uk/en/equality/



Ruth Fowler ruf@aber.ac.uk

equstaff@aber.ac.uk

01970 628424

Diolch!

Thank you!